

Is Now Part of



ON Semiconductor®

To learn more about ON Semiconductor, please visit our website at www.onsemi.com

ON Semiconductor and the ON Semiconductor logo are trademarks of Semiconductor Components Industries, LLC dba ON Semiconductor or its subsidiaries in the United States and/or other countries. ON Semiconductor owns the rights to a number of patents, trademarks, copyrights, trade secrets, and other intellectual property. A listing of ON Semiconductor's product/patent coverage may be accessed at www.onsemi.com/site/pdf/Patent-Marking.pdf. ON Semiconductor reserves the right to make changes without further notice to any products herein. ON Semiconductor makes no warranty, representation or guarantee regarding the suitability of its products for any particular purpose, nor does ON Semiconductor assume any liability arising out of the application or use of any product or circuit, and specifically disclaims any and all liability, including without limitation special, consequential or incidental damages. Buyer is responsible for its products and applications using ON Semiconductor products, including compliance with all laws, regulations and safety requirements or standards, regardless of any support or applications information provided by ON Semiconductor. "Typical" parameters which may be provided in ON Semiconductor data sheets and/or specifications can and do vary in different applications and actual performance may vary over time. All operating parameters, including "Typicals" must be validated for each customer application by customer's technical experts. ON Semiconductor does not convey any license under its patent rights nor the rights of others. ON Semiconductor products are not designed, intended, or authorized for use as a critical component in life support systems or any EDA Class 3 medical devices with a same or similar classification in a foreign jurisdiction or any devices intended for implantation in the human body. Should Buyer purchase or use ON Semiconductor products for any such unintended or unauthorized application, Buyer shall indemnify and hold ON Semiconductor and its officers, employees, emplo



January 2010

BAT42XV2-BAT43XV2 **Schottky Barrier Diodes**

Features

- Low Forward Voltage Drop
- Flat Lead, Surface Mount Device at 0.60mm Height
- Extremely Small Outline Plastic Package SOD523F
- · Moisture Level Sensitivity 1
- · Pb-free Version and RoHS Compliant
- Matte Tin (Sn) Lead Finish
- · Green Mold Compound





BAT42XV2 Marking: 6B BAT43XV2 Marking: 7B

Band Indicates Cathode

Absolute Maximum Ratings * T_A=25°C unless otherwise noted

| Symbol | Parameter | Value | Units |
|--------------------|------------------------------------|-------------|-------|
| V_{RRM} | Maximum Repetitive Reverse Voltage | 30 | V |
| V _R | Maximum DC Blocking Voltage | 30 | V |
| I _{F(AV)} | Average Rectified Forward Current | 200 | mA |
| I _{FSM} | Peak Forward Surge Current | 4 | А |
| TJ | Operating Junction Temperature | +125 | °C |
| T _{STG} | Storage Temperature Range | -65 to +125 | °C |

^{*} These ratings are limiting values above which the serviceability of any semiconductor device may be impaired.

Thermal Characteristics T_A=25°C unless otherwise noted

| Symbol | Parameter | Value | Units |
|-----------------|---|-------|-------|
| P_{D} | Power Dissipation | 200 | mW |
| $R_{\theta JA}$ | Thermal Resistance, Junction to Ambient | 500 | °C/W |

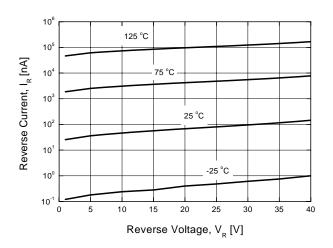
^{*} Device mounted on FR-4 PCB minimum land pad.

Electrical Characteristics T_A=25°C unless otherwise noted

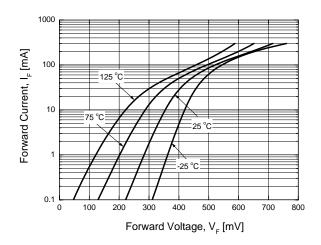
| Symbol | Parameter | Test Condition | Min. | Тур. | Max. | Units |
|-----------------|--------------------------|--------------------------------------|------|------|------|-------|
| BV _R | Breakdown Voltage | I _R =100μA | 30 | | | V |
| I _R | Reverse Leakage Current | V _R =25V | | | 500 | nA |
| V _F | Forward Voltage BAT42XV2 | I _F =10mA | | | 0.40 | |
| | | I _F =50mA | | | 0.65 | |
| | BAT43XV2 | | 0.26 | | 0.33 | V |
| | | I _F =15mA | | | 0.45 | |
| | BAT42XV2, BAT43XV2 | I _F =200mA | | | 1.0 | |
| T _{RR} | Reverse Recovery Time | I _F =I _R =10mA | | 5 | | nS |
| | | $R_L=100\Omega$ | | | | |
| | | I _{RR} =1mA | | | | |
| С | Capacitance | V _R =1V, f=1MHz | | 7 | | pF |

Typical Performance Characteristics

Reverse Current vs Reverse Voltage

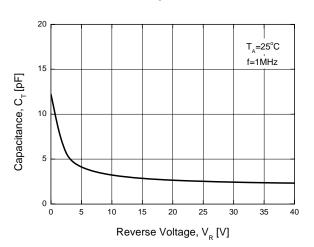


Forward Voltage vs Forward Current

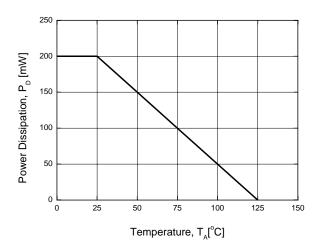


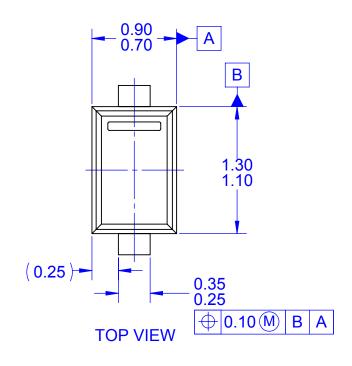
Typical Performance Characteristics (Continued)

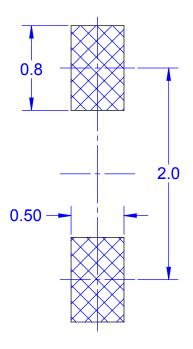
Total Capacitance



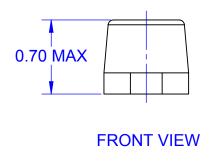
Power Derating Curve

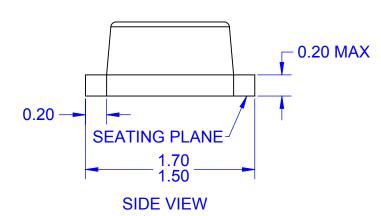






LAND PATTERN RECOMMENDATION





NOTES:

- A. CONFORMS TO JEITA SC-79
- B. ALL DIMENSIONS ARE IN MILLIMETERS
- C. DRAWING CONFORMS TO ASME Y14.5M-2009 D. DIMENSIONS ARE EXCLUSIVE OF BURRS, MOLD FLASH, AND TIE BAR PROTRUSIONS
- E. LAND PATTERN RECOMMENDATION IS BASED ON
- IPC7351A STANDARD SOD1609X65M F. DRAWING FILENAME: MKT-SOD523F1rev2



ON Semiconductor and in are trademarks of Semiconductor Components Industries, LLC dba ON Semiconductor or its subsidiaries in the United States and/or other countries. ON Semiconductor owns the rights to a number of patents, trademarks, copyrights, trade secrets, and other intellectual property. A listing of ON Semiconductor's product/patent coverage may be accessed at www.onsemi.com/site/pdt/Patent-Marking.pdf. ON Semiconductor reserves the right to make changes without further notice to any products herein. ON Semiconductor assume any liability arising out of the application or use of any product or circuit, and specifically disclaims any and all liability, including without limitation special, consequential or incidental damages. Buyer is responsible for its products and applications using ON Semiconductor products, including compliance with all laws, regulations and safety requirements or standards, regardless of any support or applications information provided by ON Semiconductor. "Typical" parameters which may be provided in ON Semiconductor data sheets and/or specifications can and do vary in different applications and actual performance may vary over time. All operating parameters, including "Typicals" must be validated for each customer application by customer's technical experts. ON Semiconductor does not convey any license under its patent rights nor the rights of others. ON Semiconductor products are not designed, intended, or authorized for use as a critical component in life support systems or any FDA Class 3 medical devices or medical devices with a same or similar classification in a foreign jurisdiction or any devices intended for implantation in the human body. Should Buyer purchase or use ON Semiconductor products for any such unintended or unauthorized application, Buyer shall indemnify and hold ON Semiconductor and its officers, employees, subsidiaries, affiliates, and distributors harmless against all claims, costs, damages, and exp

PUBLICATION ORDERING INFORMATION

LITERATURE FULFILLMENT:

Literature Distribution Center for ON Semiconductor 19521 E. 32nd Pkwy, Aurora, Colorado 80011 USA Phone: 303-675-2175 or 800-344-3860 Toll Free USA/Canada Fax: 303-675-2176 or 800-344-3867 Toll Free USA/Canada Email: orderlit@onsemi.com N. American Technical Support: 800–282–9855 Toll Free USA/Canada
Europe, Middle East and Africa Technical Support: Phone: 421 33 790 2910
Japan Customer Focus Center
Phone: 81–3–5817–1050

ON Semiconductor Website: www.onsemi.com

Order Literature: http://www.onsemi.com/orderlit

For additional information, please contact your local Sales Representative