

Expand Your Measuring Tentacles

The DAQ-9600 data acquisition system has five high-quality modules and a built-in 6 1/2 digit multimeter to provide you with an efficient and accurate data acquisition.

The system measures and converts 14 different input signals: Temperature with thermocouples, RTDs and thermistors; DC/AC voltage; 2-wire and 4-wire resistance; frequency and period; DC/AC current and capacitance; direct strain and bridge strain.

Your data acquisition is controlled by logging and observing results in a variety of display options for easier analysis. A free DAQ software assists you in controlling measurement channels for your specific test configurations from multiple data acquisition units.



DAQ – Data Logger SOFTWARE






Data Acquisition

Multiplexer








Mainframe










3-slot



Standard Interface (Digital IO/LAN/USB)



Datasheet

Features (Mainframe)

- X Large 4.3" TFT color display
- ※ 3-slot mainframe with built-in 6 ½ digit DMM
- Basic 0.0035% DCV accuracy
- 5 selectable switch modules
- W Up to 450 channels/s scan rate
- W Up to 100 kilo points internal memory
- Measures and converts 14 different input signals: Temperature with thermocouple, RTDs and thermistor; dc/ac volts; 2- and 4-wire resistance; frequency and period; dc/ac current and capacitance; direct strain and bridge
- Commands compatible with the DAQ970A
- W USB storage supports copy/log data in standalone operation
- X Interfaces: Digit I/O, LAN, USB host/device and mini GPIB(optional)
- Free PC software DAQ-Data logger, allows easy configuration and control of tests

Features (Modules)

strain

DAQ-900	20-Channel Universal Multiplexer (Solid State Relay) Scanning speed up to 450 channels per second 2-wire and 4-wire scanning Built-in temperature cold junction reference 120 V switching
DAQ-901	20+2 Channels Universal Multiplexer (Armature Relay) The scanning speed can reach 80 channels per second 2-wire and 4-wire scanning Built-in temperature cold junction reference 300 V switching The extra 2 channels can directly measure the current (1A/per channel)
DAQ-903	40-Channel Single-Ended Multiplexer The scanning speed can reach 80 channels per second Single-wire switching is suitable for common-low applications Built-in temperature cold junction reference
DAQ-904	4 x 8 2-Wire Matrix The switching speed 3ms 32 2-wire intersections 300 V, 1A switching Up to 96 crosspoints (3 slots)
DAQ-909	8+2 Channels High Voltage High Current Multiplexer The switching speed 3ms DC voltage 600V, current 2A 2-wire and 4-wire scanning

Additional 2 channels can directly measure current (2A/per channel)

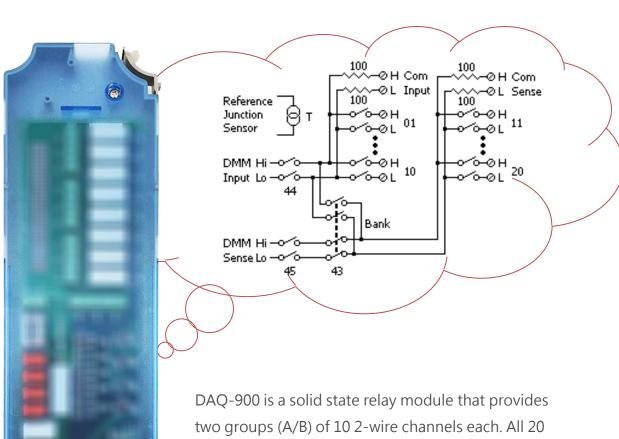


Ж



20-Channel Universal Multiplexer (Solid State Relay)

- Scanning speed up to 450 channels per second
- ※ 2-wire and 4-wire scanning
- * Built-in temperature cold junction reference
- **X** 120 V switching



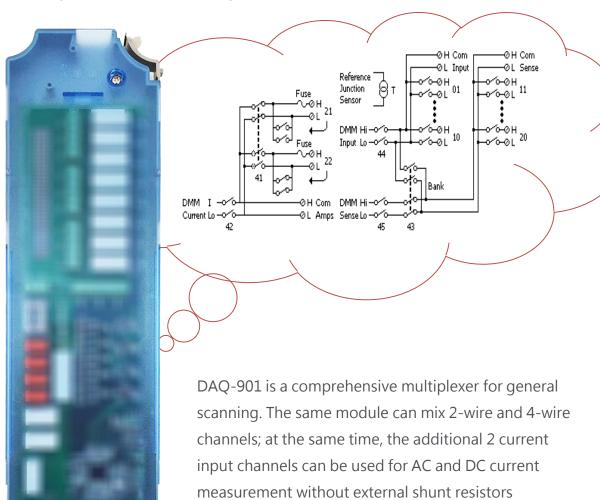
two groups (A/B) of 10 2-wire channels each. All 20 channels are switchable to high (HI) and low (LO) inputs, providing fully isolated inputs for the built-in digital meter or external instruments. During 4-wire resistance measurements, the channels of group A are automatically paired with the channels of group B to provide power and sense connections. The module has a built-in cold junction reference, which can greatly reduce errors caused by thermal gradients when measuring thermocouples





20+2 Channels Universal Multiplexer (Armature Relay)

- * The scanning speed can reach 80 channels per second
- 2-wire and 4-wire scanning
- * Built-in temperature cold junction reference
- **X** 300 V switching
- The extra 2 channels can directly measure the current (1A/each channel)



(maximum 1A per channel).

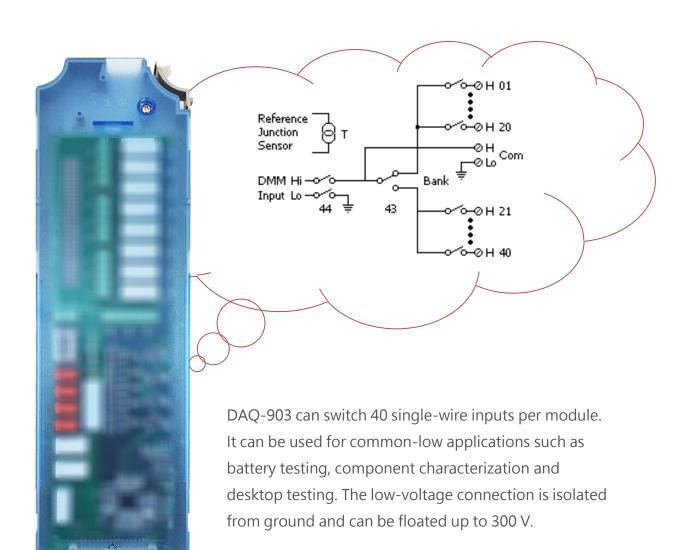
DAQ-901, a total of 22 channels, intensive multifunction switching and a scan rate of up to 80 channels per second, is suitable for various data acquisition applications.





40-Channel Single-Ended Multiplexer

- * The scanning speed can reach 80 channels per second
- Single-wire switching is suitable for common-low applications
- 2-wire scanning (except current)



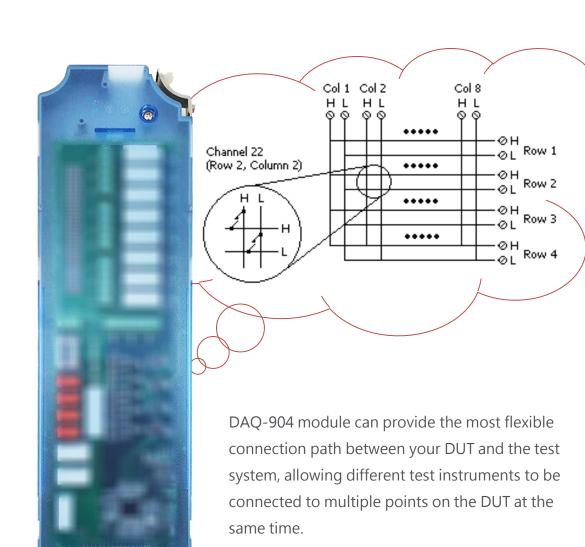
DAQ-903 also supports all 2-wire internal measurements except current.





4 x 8 2-Wire Matrix

- X The switching speed 3ms
- **X** 32 2-wire intersections
- × 300 V, 1A switching
- W Up to 96 crosspoints (3 slots)



DAQ-904 can connect the rows and columns of

multiple modules to build larger matrices, such as 8 x 8, 4 x 16...etc. Up to 96 crosspoints can be

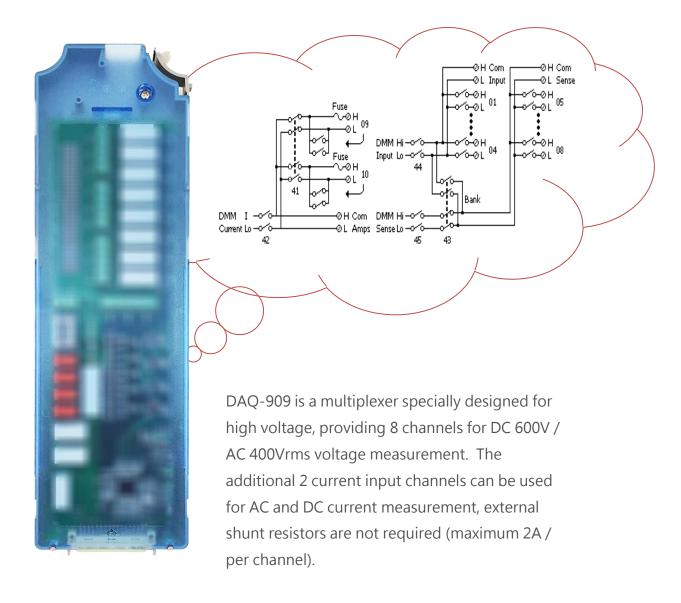
built in a single instrument.





8+2 Channels High Voltage High Current Multiplexer

- * The scanning speed reaches 60 channels per second
- ※ DC voltage 600V, current 2A
- 2-wire and 4-wire scanning
- Additional 2 channels can directly measure current (2A/each channel)







Modules Characteristics

A single mainframe can insert up to three modules (in any combinations).

The built-in digital multimeters of DAQ-9600, except DAQ-904, can be connected and used via DAQ-900, DAQ-901, DAQ-903 and DAQ-909 multiplexers.

	Multiplexer	Multiplexer	Multiplexer	Matrix	Multiplexer		
	DAQ-900	DAQ-901	DAQ-903	DAQ-904	DAQ-909		
CH No.	20	20+2	40	4 x 8	8+2		
Speed (Scan)	450 CH/s	80 CH/s	80 CH/s		60 CH/s		
Internal DMM i	Internal DMM measurement functions supported						
AC/DC Voltage	√ 2,3	√	\checkmark		\checkmark		
AC/DC Current		\checkmark			\checkmark		
Freq./Period	\checkmark	\checkmark	\checkmark		\checkmark		
2Wire Resistance	√ ¹	√	V		V		
4Wire Resistance	√ 1	√			V		
Thermocouple	\checkmark	\checkmark			\checkmark		
2Wire RTD		√	\checkmark		\checkmark		
4Wire RTD		\checkmark			\checkmark		
Transistor		\checkmark	\checkmark		\checkmark		
Characteristics – typical: Input (DC · AC rms)							
Voltage (V)	120	300	300	300	DC 600 AC 400		
Current (A)		1		1	2		
Characteristics – typical: Others							
T/C CRJ Accuracy	0.8°C	0.8°C					
Lifetime (No Load)	see 4	10M	10M	10M	100M		
Lifetime (Rated Load)	see 4	100k	100k	100k	100k		

^{1.} For the measurement of 100 Ω and 1 k Ω resistance ranges, it is recommended to use 4-wire resistance. The maximum resistance range of DAQ-900 is 1 M Ω .

^{4.} The module has an armature backplane and 2-wire/4-wire relays with a life of 100 M cycles (unlimited life cycle within FET Bank)



^{2.} When measuring AC voltage, the input impedance will decrease with frequency. A source impedance of 5 Ω or less will maintain specification over frequency. A source impedance of 50 Ω or less will maintain specification in the 5 kHz range.

^{3.} For DC voltage measurement, if the integration time is short and the source impedance is high, more stabilization time may be required.



Switch Modules

Model Name	Model description	Туре	Speed (Scan)	Max volts	Max amps	Comments
DAQ-900	20 ch Multiplexer	2-wire solid state (4-wire selectable)	450	120V		Built-in cold junction reference
	20 ch Multiplexer + 2 current channels	2-wire armature (4-wire selectable)	80	300V	1A	Built-in cold junction reference 2 additional current channels (22 total)
DAQ-903	40 ch Single-Ended Mux	1-wire armature (common low)	80	300V		No four-wire measurements
DAQ-904	4 x 8 Matrix	2-wire armature		300V	1A	
	8 ch Multiplexer + 2 current channels	2-wire armature (4-wire selectable)	60	600Vdc 400Vac	2A	DC high voltage / current channels

SPECIFICATIONS						
DISPLAY	4.3" Color TFT LCD					
SLOT	3					
Sample Rate	10k SPS (max.)					
Internal memory	100k_Sample (nonvolatile)					
Measurement Characteristics						
	Range	Resolution	Accuracy (*)			
DC Voltage	100mV to 600V	0.1μV to 1mV	0.0035%			
AC Voltage	100mV to 300V	0.1μV to 1mV	0.05%			
Resistance	100 Ω to 1000 MΩ	$0.1~\text{m}\Omega$ to $1000~\Omega$	0.01%			
Frequency	3Hz to 300kHz		0.01%			
DC Current	1μA to 2A	1pA to 1μA	0.05%			
AC Current	100μA to 2A	100pA to 1μA	0.10%			
Capacitance	1nF to 100μF	0.0001nF to 0.01μF	2%			
Temperature (TC)	-200 °C to 1820 °C	0.002 °C to 0.01 °C	0.2 °C			
Temperature (TM)	-80 °C to 150 °C	0.01 °C	0.01 °C			
Temperature (RTD)	-200 °C to 600 °C	0.002 °C	0.06 °C			
General Information						
USB storage	Available					
Interface	Digital I/O, LAN and USB host/device					
Optional Interface	mini GPIB					
Power Source	AC 100V/120V/220V/240V±10%					
Dimensions & Weight 267(W) x 107(H) x 380 (D) mm; Approx. 4.5kg						

^{*:} The accuracy is based on the value measured with DAQ-901.

Specifications subject to change without notice.

Global Headquarters

GOOD WILL INSTRUMENT CO., LTD.

No.7-1, Jhongsing Road, Tucheng Dist., New Taipei City 236, Taiwan T +886-2-2268-0389 F +886-2-2268-0639 E-mail: marketing@goodwill.com.tw

China Subsidiary

GOOD WILL INSTRUMENT (SUZHOU) CO., LTD.

No. 521, Zhujiang Road, Snd, Suzhou Jiangsu 215011 China T+86-512-6661-7177 F+86-512-6661-7277

Malaysia Subsidiary

GOOD WILL INSTRUMENT (SEA) SDN. BHD.

No. 1-3-18, Elit Avenue, Jalan Mayang Pasir 3, 11950 Bayan Baru, Penang, Malaysia T+604-6111122 F+604-6115225

Europe Subsidiary

GOOD WILL INSTRUMENT EURO B.V.

De Run 5427A, 5504DG Veldhoven, THE NETHERLANDS $T+31 (0) 40-2557790 \ F+31 (0) 40-2541194$

U.S.A. Subsidiary

INSTEK AMERICA CORP.

5198 Brooks Street Montclair, CA 91763, U.S.A. T +1-909-399-3535 F +1-909-399-0819

Japan Subsidiary

TEXIO TECHNOLOGY CORPORATION.

7F Towa Fudosan Shin Yokohama Bldg., 2-18-13 Shin Yokohama, Kohoku-ku, Yokohama, Kanagawa, 222-0033 Japan T +81-45-620-2305 F +81-45-534-7181

Korea Subsidiary

GOOD WILL INSTRUMENT KOREA CO., LTD.

Room No.503, Gyeonginro 775 (Mullae-Dong 3Ga, Ace Hightech-City B/D 1 Dong), Yeongduengpo-Gu, Seoul 150093, Korea. T+82-2-3439-2205 F+82-2-3439-2207

India Subsidiary

GW INSTEK INDIA LLP.

No.2707/B&C, 1st Floor UNNATHI Building, E-Block, Sahakara Nagar, Bengaluru-560 092. India T +91-80-6811-0600 F +91-80-6811-0626









LinkedIn